PA-30 PHONO AMPLIFIER

USER MANUAL







HOW TO AVOID DAMAGES

- 1. When unpacking the unit place it on a clean dry stable surface before removing the unit from the box.
- 2. It is suggested that the unit be shut off and the mains/power cable be disconnected before changing cables or moving the unit. This will add to the life of the unit as well as prevent your other equipment from being damaged.
- 3. If the unit is not going to be used for an extended period of time, it is suggested that the unit to be unplugged.
- 4. The unit should not be placed in a moist area or directly under an air-conditioner or heater.

PACKAGE CONTENTS

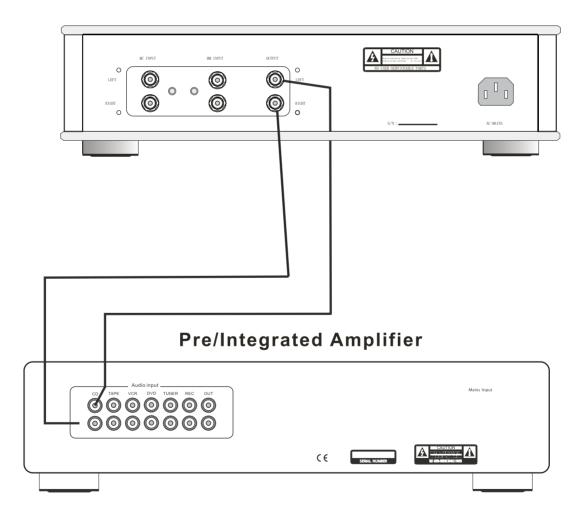
- 1 PC HANSS ACOUSTICS PA-30 Phono Amplifier
- 1 PC Mains/Power Cable



CONNECTION

Connecting the PA-30

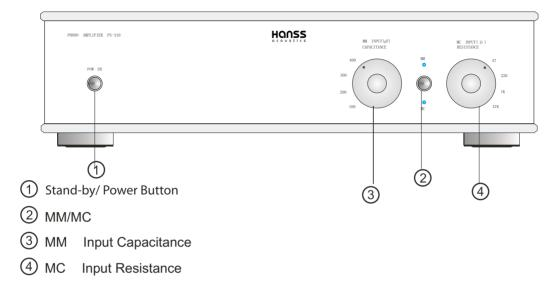
- 1. Place the unit on a clean dry stable surface.
- 2. On the back of the unit switch off the power button located beside the IEC power socket.
- 3. Plug in the supplied power/mains cable ad switch on the power button besides the IEC power socket. The unit will now be in Standby mode until you press the power button located on the front panel.



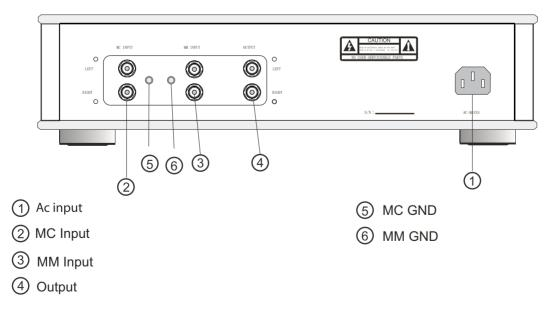


OPERATION

FRONT PANEL



REAR PANEL





TECHNICAL SPECIFICATION

MC input

Sensitivity	: 0.35mV for 350mV output at 1KHz
Input impedance	: 47\100\1K\47K Ω
S/N ratio	: >75dB unwweighted

MM input

Sensitivity	:	0.35mV for 350mV output at 1KHz
Input impedance	:	100\200\300\400(pf)
S/N ratio	:	>91dB unwweighted

General

RIAA accuracy	: ±0.5dB 20Hz to 20KHz
Power	: AC 220V~ 50/60Hz
Output AC	: 8Vrms
Dimensions	: 430*354*100 mm
Weight	: 14 kg

LIMITED WARRANTY

HANSS ACOUTSICS warrants the product designated herein to be free from manufacturing defects provided proper operation for a period of two years from the original dat of purchase. Each HANSS ACOUSTICS distributor is responsible to honour the warranty during this time. Any unauthorized servicing or modification of the equipment shall immediately voids the 2 years service warranty. For questions regarding the service or operation please contact your dealer where the unit was originally purchased or please do not hesitate to contact us at info@hanss-acoustics.com for further assistance.

HANSSACOUSTICS E-mail: <u>info@hanss-acoustics.com</u> Website: http://www.hanss-acoustics.com